JDT TECHNICAL

1/2 point CDT documented scientific credit. See Page 32.

UUIZ AKIII

By Jamie Stover, CDT

3D Printed Night Guards with KeySplint Soft Resin;

The Game Changer for Labs, Clinicians and Patients


ur industry has seen many advancements in technology and materials that bring efficiency to production methods and improve the level of patient care, but rarely does material development and cutting-edge hardware/software meet perfectly at the intersection of patient needs and the unique demands the industry is facing to truly be a transformative force. In this article the author will outline the benefits of Keystone's KeySplint Soft resin for 3D printed fabrication of night guards and splints, including the production benefits and economic impact for labs, and the benefits for clinicians and patients compared to traditional processed acrylic and thermoformed prostheses. Technical material data and workflow will be covered, along with information and insight from industry executives and lab owners/operators who have transformed their businesses with this exciting new application.

Addressing a Need

The need for night guards and splints to protect dentition from the damage caused by clenching and grinding is not new, and the benefits of these appliances are well known (**Fig. 1**). Ira Rosenau, President of Keystone Dental Group, shared insight about the research and development of KeySplint Soft resin.

"When Keystone started its 3D printing project in 2016, we tried to assess which applications in dentistry could benefit most from a unique 3D printing resin," said Rosenau. "A night guard resin was one of the materials we quickly focused on for a few reasons. First, there is a growing need for splint therapies in the market. There is a considerable portion of the population who suffer from bruxism and jaw disorders like TMJ, all of whom absolutely need an effective night guard to treat their condition. Second, with the explosion in popularity of zirconia restorations, and with the hardness of that material and its potential to impact the opposing dentition, protecting those teeth from potential damage with a night guard is optimal.

"Third, the traditional manufacturing methods were inefficient. Whether by hand-making hard acrylic splints or thermoforming material over a stone model, digital design and 3D printing would be a significant advantage for labs or doctors manufacturing protective devices. Fourth, and perhaps most importantly, the existing traditional



9

splint materials all suffered from deficits in providing the required therapy. Most acrylic splints are very hard, and prone to fractures or breakages. KeySplint Soft was designed to address these deficits — a durable material that is strong enough to withstand the forces of bruxism, but with some added flexibility for better patient comfort and better resistance to cracks and brittle failures (**Fig. 2**)."

Few would argue that these are challenging times and many people are experiencing the effects of increased stress caused by the current state of world affairs. Focusing the lens on dentistry in the fourth quarter of 2020, clinicians report an increase in stress-related oral health conditions among patients

Figure 1

Bruxism statistics courtesy of KeyStone Industries

Figure 2

Abrasion study using Leinfelder method of measuring volume loss, courtesy of Keystone Industries

// ` orking with Carbon and the KevSplint Soft Clear resin, we became one of the first labs in North America to directly 3D print our nightguards. This analog to digital transformation resulted in a very consistent and predictable workflow that is easy to scale. Customers love our **3D** printed Proflex night guards, and end users find them to be comfortable, wearresistant, and highly

– Jeff Player, Orthodontics -Managing Partner, Protec Dental Laboratories

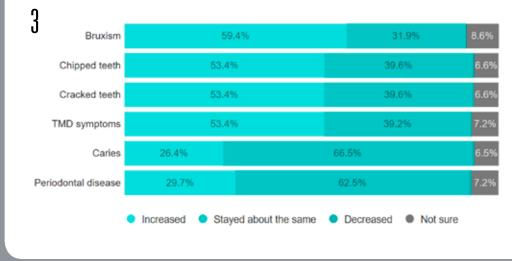
Wear Expectancies for KeySplint[™] Soft KeySplint Soft demonstrates good levels of abrasion resistance Study - Leinfelder method of measuring volume loss.

- KeySplint Soft was subjected to 400,000 cycles
- Revolution was subjected to 400,000 cycle.
- Prior study of acrylic and thermoformed splint and night guard materials using the Leinfelder test at 200,000 cycles

	1.00		1	-	_
ЪØ	ю.	-	83		E

KeySplint Soft (Tinted) KeySplint Soft Clear for Carbon iNterra Light-Cured Acrylic Clear Splint Flex (Astron) Raintree Essix Dual Laminate Eclipse Resilient (Dentsply) Eclipse Clear (Dentsply) Keystone Ind. Pro-Form® Lucitone® Clear Resin (Dentsply) 2mm Thermoformed Splint

Volume Loss **Test Cycles** 1.13 volume loss (mm3) 400,000 400,000 1.24 volume loss (mm3) 1.17 volume loss (mm3) 200,000 24.30 volume loss (mm3) 200,000 3.30 volume loss (mm3) 200,000 200,000 1.27 volume loss (mm3) 200,000 0.11 volume loss (mm3) 1.59 volume loss (mm3) 200,000 .35 volume loss (mm3) 400,000 .43 volume loss (mm3) 400,000 kevstæne Compared to before the COVID-19 pandemic, how has the prevalence of the following conditions changed among patients in your dental practice? (continued)



Insight: The majority of dentists have seen increases in stress-related oral health conditions since the onset of the pandemic. These include bruxism, chipped and cracked teeth, and TMD symptoms.

More than a quarter of dentists have also seen increases in caries and periodontal disease among the patients in their practices.

http://www.ada.org/~/media/ADA/Science%20and%20Research/HPI/Files/HPI_COVID_Webinar_Sept_2020_3.pdf

Figure 3

ADA survey of dentists on rise of stress-related oral conditions. including bruxism, chipped and cracked teeth, and TMD symptoms, since the onset of the pandemic (Fig. 3).

This means the need to protect dentition from stress-related clenching and grinding and subsequent demand for night guards and bite splints is high, and many labs are experiencing an increase

Figure 4

A technician uses wax and a spatula to fabricate a traditional acrylic night guard.

Figure 5

Nakanishi Dental Lab's COGS and fabrication times for Traditional acrylic night guards and KeySplint Soft Clear

COGS/Time Comparison

COGS- TRADITIONAL ACRYLIC VS. KEYSPLINT / CARBON

- Traditional Acrylic cost: \$62
- Traditional Acrylic time: 4 hours
- · Hands-on Labor: 1.5 hours
- KeySplint Clear Cost: \$17
- · KeySplint Clear time: 2.5 hours
- Hands-on Labor: 30 mins



Data courtesy of Nakanishi Dental Lsb, Bellevue WA

in the number of prescriptions for them. This can be "too much of a good thing" for labs producing these appliances by traditional analog methods, however, as this spike in demand can create workflow logjams. Traditional analog fabrication of night guards and splints is time consuming and labor intensive, which can choke production bandwidth. These laborious fabrication steps can also translate to the Cost of Goods Sold (COGS) being relatively high compared to the average selling price, meaning for many labs these appliances aren't a high profit margin product when fabricated by analog methods.

Benefits for labs

Analog fabrication of a processed acrylic night guard requires a skilled removable technician to complete many hands-on steps at the bench (**Fig. 4**). Not only is production inefficient, but there is a lot of room for inaccuracies to creep into the process, such as expansion issues with model stone and inconsistent wax thickness, that affect the fit of the final prosthesis. Robert Kreyer, CDT, the Director of Advanced Dentures and Implants at MicroDental Laboratories, compares fabricating traditional acrylic night guards versus KeySplint Soft Clear printed night guards.

"Dental orthotics such as occlusal splints, occlusal devices, and night guards have been part of the removable prosthetic laboratory product line for around 50 years," said Kreyer. "They have traditionally been made with a workflow that involves many variables during duplication of master casts, articulation, hand waxing, investing, and processing

Evolution

CURRENT NIGHTGUARD PRODUCTION METHODS



TRADITIONAL

Very labor intensive to produce Very good abrasion resistance Fit consistency varies widely Inefficient production



THERMOFORM

Production labor reduced Good abrasion resistance Fit consistency varies widely More efficient production



DIGITAL - MILLED

Production labor reduced Very good abrasion resistance Fit consistency varies Takes a long time to mill one unit



6

DIGITAL - KEYSPLINT CLEAR

Production labor reduced Very good abrasion resistance Fit is very consistent Very efficient production

Figure 6

Options for fabricating night guards and splints

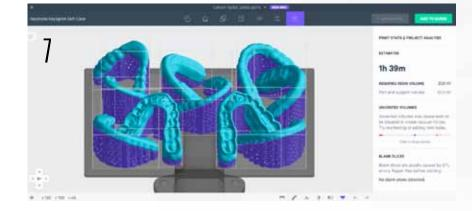
Figure 7

A screenshot of KeySplint Soft Clear night guards nested in the Carbon CAM software

acrylic resin. This traditional or analog workflow is very labor intensive, thus increasing the cost to manufacture. In my experience, an effective digital workflow using Carbon and KeySplint Soft will save a dental laboratory 90 minutes of labor time. This includes creating a functional splint for anterior or canine guidance and static flat plane designs. KeySplint Soft is durable for functional designs while providing a very comfortable and retentive fit."

Labs that have shifted to digital printed night guard production using KeySplint Soft resin report, on average, a 65 percent reduction in the labor required to produce these appliances and also the ability to scale production predictably, something almost impossible when producing night guards by hand with traditional methods (Fig. 5). Up to ten night guards can print in around 1.5 hours on a Carbon M2 printer, faster than producing traditional acrylic splints by hand and also more efficient than digital milled splints, which take over an hour per unit to mill (Figs. 6-7). This dramatic reduction in COGS provides labs with the opportunity to position printed night guards at a lower price point while still offering the traditional hand-crafted versions on their product menu if they choose.

Kurtis Helm, owner of Helm Dental Lab, said, "We used a small beta test group of clients to test the KeySplint printed night guard and received their feedback, which was overwhelmingly positive, and then added KeySplint to our product menu. This allowed us to raise the price of our traditional night guards and explain to our clients the need to do so to cover the extra labor required to produce them by hand."



If The efficiencies realized in production by using KeySplint Soft Clear have been dramatic. The positive impact for our clients is that they are now receiving a superior printed product with the same and/or better appliance performance than any product they were delivering to their patients using analog methods and the fact that all appliances are now reproducible with a simple call to the lab. Awesome doesn't come close to describing our experience!"

—Andre M. Theberge, RDT, CDT, AACD, General Manager, Drake Precision Dental Lab


¹¹ KeySplint Soft Clear is a game-changer for 3D printing in the dental industry. Printing these nightguards on our Carbon printers means they are generating revenue to pay for themselves and more. We have and still are converting analog dental clinicians to digital production and have developed a highly efficient workflow, while reducing our labor and overall Cost of Goods Sold to produce nightguards and splints. We have seen our nightguard business grow by 300% with KeySplint Clear in 2020, even through the COVID pandemic."

-Calvin Song, Vice President, CreoDent

KeySplintSoft Clear Nightguard Fabrication

KeySplint Soft Clear Nightguard Fabrication





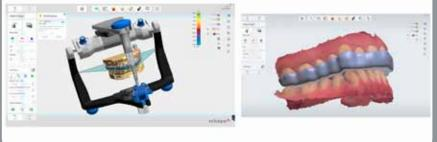


Figure 8

Impressions for KeySplint Soft night guards can originate from an IOS or a traditional PVS impression

Figure 9

A Keysplint Soft night guard is designed in 3Shape Splint Studio

Figure 10

KeySplint resin is dispensed and the splints are printed Helm reports that KeySplint Soft Clear night guard production now accounts for 80 percent of all night guards produced at Helm Dental Lab, and the lab has seen an increase in demand post-COVID.

8

Another issue labs face when fabricating traditional acrylic splints and night guards is the shortage of experienced removable technicians in the industry, with the majority of these technicians and removable lab owners age 55 years or older and many approaching retirement. Transitioning from analog production to digital allows labs to mitigate



"Keystone's KeySplint Soft Clear resin is a paradigm shifter in the dental industry. This is the first time we have been able to get the clarity and performance out of a printed material that not just rivals its predecessors but exceeds them in almost every metric. From a performance standpoint, the KeySplint Soft Clear resin wears incredibly well under occlusal load but is also comfortable enough to make the dual hard/soft splints a product of the past. From a business perspective, 3D printing splints will have an immediate positive impact on your bottomline. First resin I have felt comfortable putting our brand behind!"

- Chris Kabot, Vice President-Technology, R&D, The Aurum Group & Core3dcentres

this growing workforce shortfall by moving experienced removable technicians from production roles at the bench into roles as digital denture and night guard designers/managers, technical consultants for dental clients, and in-lab educators who share their valuable knowledge to train the next generation of digital removable technicians.

g

Workflow

KeySplint Soft resin is available in two iterations. KeySplint Soft produces a tinted appliance available for use on many 3D printers on the market, and KeySplint Soft Clear produces a clear appliance and is exclusively validated for use on Carbon printers.

Laboratory steps to produce a KeySplint Soft night guard are very straightforward. The lab can import an IOS file or use a 3D lab scanner to scan a model or a PVS impression and then design the appliance in 3Shape Splint Studio (3Shape.com) or similar splint design software (**Figs. 8-9**). Some labs choose to outsource the design step to providers such as Evident (Evident.com), FullContour (FullContour. com), or others either as an interim stage while transitioning and training technicians on the digital workflow or as their established protocol if they lack in-house digital splint designers.

Rob Laizure, Jr., CEO of FullContour, said, "Over the past year, FullContour has seen a significant growth in CAD designed splints due to new 3D printable materials."

Labs who would like to offer night guards to their dental clients but lack the ability to print inhouse, or want to substantiate the business case before investing in 3D printing technology, can send cases to lab outsource providers such as Argen (Argen.com), Core3dcentres (Core3d.com) and Aurora Digital Technology Center (Auroradtc.com) and purchase the printed splints directly from them. KeySplint Soft Clear Nightguard Fabrication



Michael Clark, SVP Domestic Sales and Marketing at Argen, said, "We have been experiencing an increase in KeySplint Soft Clear units we are producing for labs each day. Everybody at Argen is excited about the KeySplint material and the benefits these night guards bring to clinicians and patients."

Once the night guard is designed, the .stl file is sent to the printer, arranged on the build platform with supports, resin is dispensed, and the print cycle is started (Fig. 10). When the printing cycle concludes, the night guards are removed from the build platform with a spatula, and the supports are separated in a quick procedure which requires simply pulling the support material away from the splint. The splints are then placed in isopropyl alcohol (IPA) and cleaned in two consecutive three-minute wash cycles on a shaker table, and the intaglio is swabbed with IPA to ensure all remaining resin is removed before allowing the splints to air dry for 30 minutes (Figs. 11-13). The remaining steps are a 30-minute UV cure cycle using nitrogen and then final polishing. Keystone provides a comprehensive finishing and polishing guide, which includes recommendations for buffs, wheels, and polishing paste (Figs. 14-16).



KeySplint Soft Clear Nightguard Fabrication REMOVE SUPPORTS AND CLEAN USING ISOPRICIPYL ALCHOHOL





KeySplint Soft Clear Nightguards wipe out inside of guide, Air DRY

13





Figure 11-13

The splints are removed from the build platform, the supports are removed, they are washed twice in IPA for 3 minutes, the intaglio is swabbed and the parts air dry for 30 minutes

Figure 14-16

The splints are cured in a UV cure unit under nitrogen for 30 minutes, and polished according to the KeySplint polishing guide from Keystone Industries



Benefits for clinicians and patients

A major benefit for clinicians is that they do not need to change their current impression and bite record protocol to provide KeySplint Soft night guards, as labs can work from either an IOS file or a traditional PVS impression and bite registration. The ability for labs to produce these appliances more cost effectively and charge a lower retail price is also a benefit to clinicians, as is the ability to produce them quicker and deliver them to the patient faster. The fact that the digital design record can be stored by the lab for quick reproducibility if a night guard is lost or damaged without starting over from a new impression is a benefit for both patient and clinician, eliminating the need for additional appointments and saving clinical chair time. This is especially beneficial with fewer patient visits being a priority during COVID-19.

Another key benefit over traditional acrylic splints is that improved fit is reported by both dentists and patients. Although it is very durable and has abrasion resistance comparable to a hard acrylic appliance, patients and dentists report that the KeySplint Soft material is more comfortable with a soft, pliable feel, which improves patient compliance. Rosenau discusses the material characteristics in relation to the reports of comfort, fit, and positive patient feedback.

He said, "KeySplint Soft utilizes high purity chemistries, which are known to be less sensitizing and more biocompatible than standard chemistries. In every validated workflow, the KeySplint Soft device has very little residual monomer or impurities (well below the ISO 20795 requirements) and is tested to confirm that it is not cytotoxic. The fracture resistance of the material is between 45 and 48 joules per meter on the IZOD notched impact test, which is nearly the same impact strength of high-impact denture acrylics like Diamond D (Keystone.com).

"This impact strength enhances its performance as a night guard and the expected longevity of the device. It has a very high flexural modulus and is a unique 3D printing liquid in that its modulus at room temperature changes once exposed to body temperatures (37 degrees Celsius) or warm water. The device softens a bit and becomes more flexible, thus improving the fit in the patient's mouth. Because of this unique modulus change, the device is not painful on the teeth like some very hard splint products, and thereby, it improves patient compliance. It is more comfortable, so patients are more likely to wear the device for its intended treatment."

Night guards and splints that protect dentition from the effects of bruxism improve the lives of the patients who wear them. For clinicians and patients this process yields a next-generation appliance that can be produced quicker with a digital record for hassle-free reproducibility, and with improved fit and comfort for the user. When the benefits of a product and positive impacts are shared by all involved in a process such as this, it can truly be called a game changer. **JDT**

About the Author

Jamie Stover, CDT is the Senior Manager of Dental Lab Applications at Carbon. Previously Jamie was Chief Operating Officer of Ziemek Laboratories and has been a dental laboratory technician for over 21 years. Jamie has extensive experience on all aspects of transitioning workflow from analog processes to



digital both clinically and in-lab, has written over 20 articles for publication in national dental trade journals, and lectures regularly on a myriad of topics for dental professionals. In his role at Carbon Jamie is a consultant for labs and dentists on streamlining production with the digital workflow and implementing strategies for business growth and utilization of new applications. Jamie is a member of several professional organizations including: The Dental Technician Alliance of the American College of Prosthodontists, the NADL Business Management Committee, and is a trustee on the National Board for Certification for Dental Lab Technicians, among others.



esign-to-print

KeySplint is

a natural fit and flow

through our digital

driven laboratory.

It only continues to

grow our business.

and labs benefit with

printed Keysplint Soft

patient comfort and

offering stiffness and

flexibility for dentists

and guaranteed fast

turnaround times for

labs. Finally, a superior

product that keeps our

clients and patients

Guidinger, Director

of Growth & Digital

Operations, VanHook

-Jeremy M.

Dental Studio

happy!"

biocompatibility,

mouthguards providing

Dentists, patients

FDA approved 3D

Receive .5 point documented scientific credit for passing a quiz about this article. To get the quiz go to www.nadl.org/jdt. You can enter your answers to this quiz (course code #40271) at www.nadl.org/members/JDT/quizzes/index.cfm or fax the completed quiz to (850) 222-0053. This quiz is provided to test the technician's comprehension of the article's content and does not necessarily serve as an endorsement of the content by NADL or NBC.

